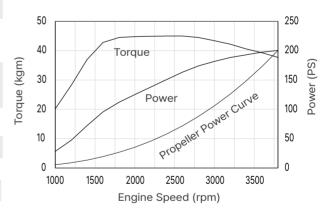
200PS

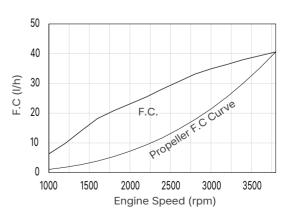
R200P



Specifications

Propulsion System	Shaftdrive
Engine Duty Rating	Special Light Commercial (S4)/ Pleasure Duty (S5)
Configuration	4-Stroke, 16-Valve DOHC, E-VGT with Intercooler, Water Cooling
Output [PS (kW)]	200 (147)
Rated RPM	3,800
Cylinders	In-line 4
Displacement [cc]	2,199
Bore X Stroke [mm]	85.4 X 96
Compression Ratio	16.0:1
Max. Torque	44.0 kg·m @ 2,000 rpm
Injection System	Common Rail Direct injection (CRDi) - Solenoid Injector
Alternator	12V-150A
Engine Diagnosis	YES
Max Fuel Consump.[I/h]	39.9
Dry Weight [kg]	280
Flywheel	Hyundai Unique
Flywheel Housing	BorgWarner Flange







R200P

Technical Descriptions

Engine

- · Cast iron engine cylinder block
- · Aluminum head
- Oil cooled pistons
- In-line 4, 16-valve DOHC
- · Hydraulic lash adjusters
- · Intergated water jacket
- · Balance shaft
- · Drive belt auto a tensioner
- · Single serpentine belt system

Engine Mounting

· Adjustable engine mounts

Lubrication System

- · Electric oil extraction pump
- · Easily exchangeable oil filter cartridge
- · Seawater cooled transmission oil cooler

Fuel System

- · Common Rail Direct Injection (CRDi)
- Solenoid injector with 2,000 bar
- Fuel filter with sensor detecting water in fuel
- · Dual pressure control valve

Electrical System

- 12 volt system and 150A alternator
- · Auxiliary engine stop button
- · Ceramic glow plugs for a trouble
 - free cold start
- · NMEA2000 Converter (Optional)
- · Electronic control system (Optional)

Cooling System

- · V-ribbed drive belt for seawater pump
- · Seawater cooled intercooler, heat exchanger
- · Easily exchangeable rubber impeller

- Corrosion resistant material for the seawater circuit

Turbocharger

· E-VGT, Electrical Variable Geometry Turbocharger

Engine Operating Indicator (EOI)

- · Engine self protection and diagnosis
- · Displays CAN information
- · Displays engine diagnostic error codes
- · Audible alarm and control lamps

Air Inlet system

- · Oil wetted and reusable air filter
- · Crankcase gas vented into the air inlet

Exhaust System

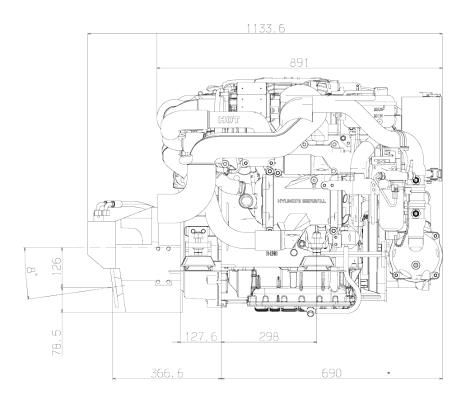
- · Engine coolant cooled exhaust manifold
- · Seawater cooled exhaust elbow

Emissions

- EPA Tier-III
- IMO Tier-II
- RCD II
- RINA

(Type Approval - Yacht)

Dimensions (mm) R200P ZF 45A



(Homepage) (e-Catalogue)





