





# MARINE GENERATORS

# **25 GSA/GSAC ELECTRONIC GOVERNOR**

Single-Phase

## **General data**

Maximum power*	25.1 kW (25.1 kVA)	Voltage	240 V
Prime Power**	22.8 kW	Amperage	104.6 A
Frequency	60 Hz	Phases	1

## **Dimensions and weights**

Total length without canopy	1140 mm	Total length with canopy	1310 mm
Total width without canopy	610 mm	Total width with canopy	610 mm
Total height without canopy	662 mm	Total height with canopy	698 mm
Dry weight without canopy	402 Kg	Dry weight with canopy	426 Kg

### Engine

Eligille			
Base engine manufacturer	Mitsubishi	Diameter	88 mm (3.46 in)
Model	MINI-63	Stroke	103 mm (4.06 in)
Туре	Diesel, 4 stroke	<b>Compression ratio</b>	22:1
Engine RPM	1800	Injection system	Mechanical and indirect
Number of cylinders	4	Intake system	Naturally aspirated
Total displacement	2505 сс	SAE Flywheel housing	SAE 4
Oil	SAE 15W40	Coolant capacity	9.5 L (2.51 gal)
Oil capacity	6.5 L (1.72 gal)	Flywheel	SAE 7 1/2
Power	27.2 kW (36.99 CV)	Coolant flow rate	65 l/min (17.17 gal/m)
Salt water flow rate	45 l/min (11.89 gal/m)	Intake air flow rate	2.1 m3/m
Exhaust type	Wet exhaust elbow	V-Belt Protection	Optional

Rating conditions according to ISO 3046 (100 kPa barometric pressure, 30 % relative humidity abd 25 °C (77 ° F)) \* Maximum output power: maximum power supplied by the genset at full load

\*\* Prime Power: rated power according to ISO 3046 and ISO 8528-1. 10 % overload capacity one hour in twelve hours.

Fuel system details 1 kW 1,36 CV 1 kW 1,36 HP (metric) 1 kW 1,36 CH 45708 - 2/25

# Fuel system details

Consumption 25%	2.9 l/h (0.77 gal)	Fuel type	Diesel
Consumption 50%	4.2 l/h (1.11 gal)	Fuel standards	Fueloil diesel ASTM
Consumption 75%	5.5 l/h (1.45 gal)	Injection pump type	In line
Consumption 100%	7.6 l/h (2.01 gal)	Governor type	Mechanical

# **Electrical system**

Battery voltage	12 V	Stop solenoid type	ETR
Starter motor	2 kW	Alternator	50 A
Earth isolated		IP 65 box kit	Optional
SCO 11 double panel	Optional	Current transformers	Optional

### **Installation details**

Exhaust hose inner diameter	60 mm (2.36 in)	Maximum fuel lift height	0.6 m (1.97 ft)
Sea water hose inner diameter	32 mm (1.26 in)	Maximum raw water lift height	3.5 m (137.8 in)
Fuel feeding hose inner diameter	8 mm (0.31 in)	Maximum sea water temperature	32 ° (89.6 °F)
Fuel return hose inner diameter	- (- in)	Maximum installation angle***	15 °
Minimum battery capacity	12 V 95 Ah		

# **Alternator details**

Brand	Sincro	Cos Phi	1
Model	SK160LA1	Tropicalized	Yes
Regulator type	BL4	Excitation system	Brushless
Number of poles	4	Voltage regulation accuracy**	1%
Isolation type*	Н	Alternator type	Synchronous
IP protection	23	Standards	EN 60034-1, IEC 60034-1, ISO 8528-3

# Standard equipment

Wire earth isolated	SCO11 Control Panel
Silent Blocks	Electronic governor wiring 6 m
Oil extraction pump	User manual
Electronic governor	Packing

# **Optional accessories**

Siphon break kit mandatory if generator is below waterline	Wet Exhaust System
Engine electrical system at 24 V	Water Filters
Service/Cruise Kits: fuel and oil filters, raw water pump, impeller, alternator belt,	Sea water cock
Dry Exhaust system	Welcome Kit

# Kit parallel generators control/power



## **General Description**

Control and Power box for parallel operation
COMAP Inteligen200 Panel (See Panel Features)
Current Transformers (See Alternator Measurements)
Power Isolating Switch
Automatic Synchronism
Marine Generator Set Protections (See Alarm Management)
Power and Control Electrical Protection
Communication Control Cable Extensions (See Extensions)
Power inputs and outputs
Automatic or manual control switch
Audible and visual alarm
Can BUS communication with the control unit and the parallel box
Emergency Stop button
IP 65 Protection

## **Alarm Management**

Shut-down (SD)
High engine coolant temperature
Low oil pressure
Over speed
Overload
Short circuit
Battery charge failure
High/low voltage
High/Low Frequency
Emergency stop button
Remote alarms
Warnings (WRN)
High engine coolant temperature
Low oil pressure
High/low battery voltage
Maintenance warning

#### **Power Supply**

Current transformers
Allows the following readings:
Current (A), Active Power (kW), Apparent Power (kVA) and PF
Earth isolated transformers
Operating Conditions
Control wiring. Box-Group (6/12/24 m)
Mitsubishi / Deutz
60974209 / 60994210P - 6 m
60974212 / 60994212P - 12 m
60974213 / 60994213P - 24 m
Wiring for communication between boxes (3/6/12 m)
60994503 - 3 m
60994522 - 6 m
60994521 - 12 m
Remote panel extension (12/24/36 m)
60972104 - 12 m

# **Display Information**

60972105 - 24 m 60972110 - 36 m

Group and load Synchronization
Marine generator set measures
L1-L3 Voltage (V), frequency (Hz), Oil pressure (bar)
Coolant temperature (°C), battery voltage (V), RPM
Power* (kW), Apparent Power* (kVA), Current* (A), PF*
Remote panel
2 x 10 A Binary outputs
History log
Running hour indicator
Multilanguage
Configuration protected by password
Integrated PLC
Communication and Extension Module Plug-in
4G/LTE communication standard
GPS

# **Operating modes**

Inteligen200 Remote Double Panel

It allows the same operation and functionality as main Inteligen200

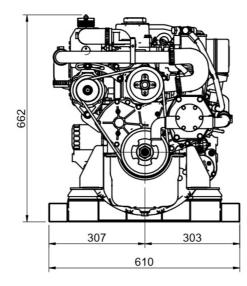
#### Remote panel extension (12/24/36 m)

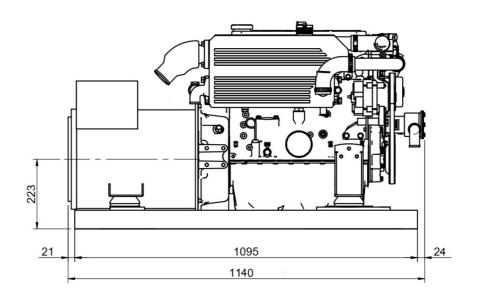
Binary and Communication Input/Output Extension Module

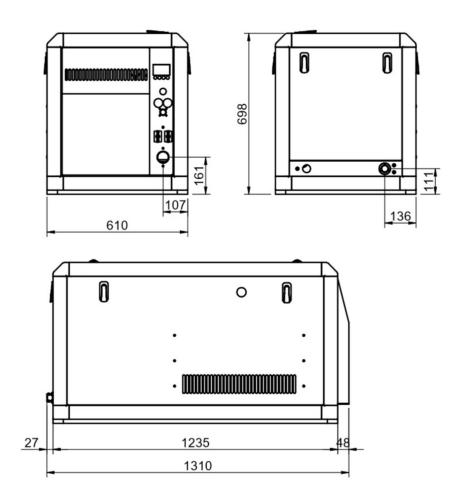
They are connected with an RS485 port

45708 - 2/25

## Dimensions









Detailed drawings, brochures and manuals are available on the web soleadvance.com. All rights reserved. Technical specifications, data and presentation are subjected to variations, changes and updates without prior notice Non-contractual information. Authorized dealer

BUREAU VERITAS

۳<u>۸</u>